






# Color of indoor tanks can affect stress and performance


1 February 2001

By Sofronios E. Papoutsoglou, Ph.D.

# Reactions to tank color vary with the species and life stage

ln





In the author's study of common carp, darker-colored tanks produced fish with darker pigmentation.

aquaculture ponds and net pen systems, growth rates of fish are related to a variety of factors, such as stocking density, nutrition, water quality, and health. In the case of indoor recirculating water systems, producers attempt to maximize productivity by optimizing the above parameters, as well as other aspects of the environment. Several studies now suggest the color of indoor tanks should also be considered for improved animal health and performance in indoor systems.

#### Tank color and environment

The color of the environment surrounding aquatic animals raised indoors is a function of illumination (intensity, spectrum and photoperiod) and the inside color of the tank. Some fish species modify their skin color in response to background color and other factors. For example, a naturally darkcolored fish can quickly (within few days or even less) turn to a lighter color in a white tank.

Color adaptation depends on specific neural and hormonal processes related, for example, to defense mechanisms, reproduction, interanimal behavior, and others. The color change is implemented through neuro-endocrine control of dispersion and aggregation of fish pigments, as well as hormonal control of the number of chromatophores and amount of pigments.

Given the neural and hormonal responses elicited by background colors, it seems clear that tank color can affect fish behavior and physiology. The magnitude of the effect is thought to be related to the difference between the specific color of a tank and the natural coloration of the particular species considering its age, size, and physiological stage.



(https://bspcertification.org/)

## Hormones and color changes

Catecholamines and corticosteroids, as well as other hormones (including melanocyte-stimulating hormone, melanin-concentrating hormone, and melatonin) are involved in fish color modification. Circulating levels of catecholamines and corticosteroids are common indicators of stress response in fish. Consequently, an improper tank color might be considered a stressful condition to fish during culture.

Fish stress can be classified as acute (sudden and short-term) or chronic (moderate and continuous). Growth suppression is mainly associated with chronic stress, while immune suppression can be associated with either acute or chronic stress.

#### Reactions to tank color

Studies have shown that reactions to tank color vary with the species and life stage. For example, greyto green-colored tanks have been reported to yield best results for smoltification. No clear consensus exists about the optimum color for larval-rearing tanks, despite several studies that monitored larval growth, survival, and swim bladder development.


This may be due to confounding effects caused by use of different species, densities, feed types and densities, photoperiods, and light intensities. Larvae of some species seem to prefer white or light gray. Others like black-colored tanks, while still others prefer a "green water" environment for locating food and/or maximizing swim bladder inflation.

The juvenile and ongrowing stages are the most susceptible to stress from unsuitable background colors. Of course, mortality and growth rate are the primary evaluation criteria. Secondary criteria are stress indicators (cortisol, glucose, osmolality, electrolytes, pH, gases, enzymes, etc.) that can be measured using blood tests.

## **Species studied**

So far, all teleost species studied (Anguilla anguilla, Salmo trutta, Pleuronectes americanus, Oncorhynchus mykiss, Sarotherodon mossambicus and Zacco temmincki) have shown skin darkening on a black background, which in most cases and under certain conditions has been associated with increased cortisol secretion. Conversely, white background color has been associated with skin lightening and diminished cortisol secretion.

Also, some species (A. anguilla, Oncorhynchus mykiss) maintained in black tanks showed increased plasma cortisol levels in response to an external stressor such as noise. These facts suggest that black tank color increases stress sensitivity, at least in those fish species studied so far.



The author's research on carp used tanks of varied colors to test the animals' response to their varied background environments.

# Research with carp

In the case of scaled common carp, the best results in terms of specific growth rate and foodconversion ratio have been obtained by specimens adapted to white color. Those adapted to green and black color yielded intermediate and worst results, respectively. Poor performance was associated with detected levels of cortisol.

The pale white color of carp reared in white-colored tanks is unusual. The acceptability of this end product should be tested in the market before proceeding to use white-colored tanks on a commercial scale.

### Conclusion

Fish behavior can be affected by arbitrary design choices with a number of poorly understood consequences. Aquaculturists should strive to improve our knowledge of fish behavior, not only to improve the well-being of the fish, but because less stress on fish results in greater financial benefits.

It is worth reminding ourselves of Aristotle's words almost 2,500 years ago: "Nothing that nature does is odd or in vain." This means that any range of color modification that characterizes a specific fish species has been naturally determined, and it is up to us to learn how to distinguish natural colors from those caused by stress.

(Editor's Note: This article was originally published in the February 2001 print edition of the Global Aguaculture Advocate.)

#### **Author**



#### SOFRONIOS E. PAPOUTSOGLOU, PH.D.

Professor Agricultural University of Athens Faculty of Animal Production Laboratory of Applied Hydrobiology Athens, Greece

sof@aua.gr (mailto:sof@aua.gr)

Copyright © 2024 Global Seafood Alliance

All rights reserved.